Who Gets Social Housing?

Caroline Carpendale Kanwaljit Basra



Headline Data- Housing Register

- 1/10/18 6178 Applicants on the Housing Register
- Overcrowding remains the biggest reason for joining the Register (3857/62%)
- Homeless/facing homelessness (788/36%) of all households in Band 2
- Highest demand for 2-bedroom accommodation (2029/33%) of total demand

Headline Data - Lettings

- 610 lets between April September 2018
- 9% decrease on same period last year.
- Bands 1 and 2 account for 90% (548) of all lettings
- Band 3 lettings 10% of lettings, mainly 1 bedroom accommodation.



Band 1

- Band 1 (top priority) 726 app
- Priority Under-occupation 337 applicants (46%)
- High Medical Priority 306 applicants (42%)



Band 2

- Band 2 2195 app
- Overcrowding families in 1 bed flats 454 (21%)
- Temporary Accommodation 402 (18%)
- Medical 366 (17%)



Band 3

- Band 3 3257 app
- Biggest reason in this Band is overcrowding (not severe)
- non-tenants and tenants making up 3068



Housing Register Information

Housing Register Build Data

Total Applicants				
Period last	Q1&2			
year	18/19			
7,696	6,178			
% Increase / Decrease				
-20%				

Band Breakdown			
Band 1	Band 2	Band 3	
726	2,195	3,257	

Need (size of home) breakdown				
1 bed	2 bed	3 bed	4 bed	5 bed +
1,861	2,029	1,547	581	160

Top 10 reasons for appearing on Register				
Priority Reason	Number of Applicants	As a % of all Applicants		
Overcrowding - Band 3 (moderate)	3068	50%		
Overcrowding - Band 2 (severe)	789	13%		
Homeless	402	7%		
Medical	366	6%		
Under-occupation - Severe	337	5%		
Medical	306	5%		
Temporary Accommodation	254	4%		
Insecure Accommodation	232	4%		
Sheltered Accommodation Need	151	2%		
Under occupation (moderate)	86	1%		



Lettings Information & Waiting Times

.&2
/19
10

Dallu Dieakuowii				
Band 1	Band 1 Band 2			
134	414	62		

Rand Breakdown

Waiting times (months)							
1 Bed 2 Bed 3 Bed 4 Bed 5 Bed							
BAND 1	3	4	4	6	14		
BAND 2	5	17	21	57	-		
BAND 3	7	-	-	-	-		

%	Incre	ease	/ [ecr)	eas	e
		-9	%			

Lettings breakdown by size of home				
1 bed	2 bed	3 bed	4 bed	5 bed +
325	162	108	12	3

Which priorities are getting the housing?



- L Temp Accomm
- 2 Overcrowding
- 3 Homeless



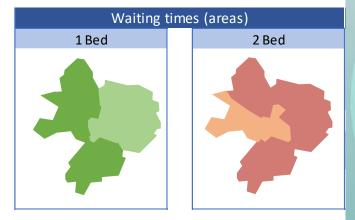
- 1 Overcrowding
- 2 Insecure Accomm
- 3 Medical

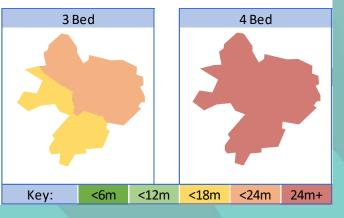


- I Insecure Accomm
- 2 Overcrowding
- 3 Medical



- 1 Overcrowding
- 2 Homeless
- 3 Harassment





Customer Information

- Information regarding current demand, lettings and average waiting times will now be included in housing registration letters when people first apply for housing.
- Customer Information 6 monthly updates will be added to Leicester HomeChoice.
- Circulation list for information will be extended to include all other interested parties such as Health Professionals and Educational groups.

Customer Information

Total Applicants on 1st October 2018

to 1st October 2018

6,178

610

Average waiting times for property sizes:



3 months waiting in Band 1 5 months waiting in Band 2 7 months Waiting in Band 3



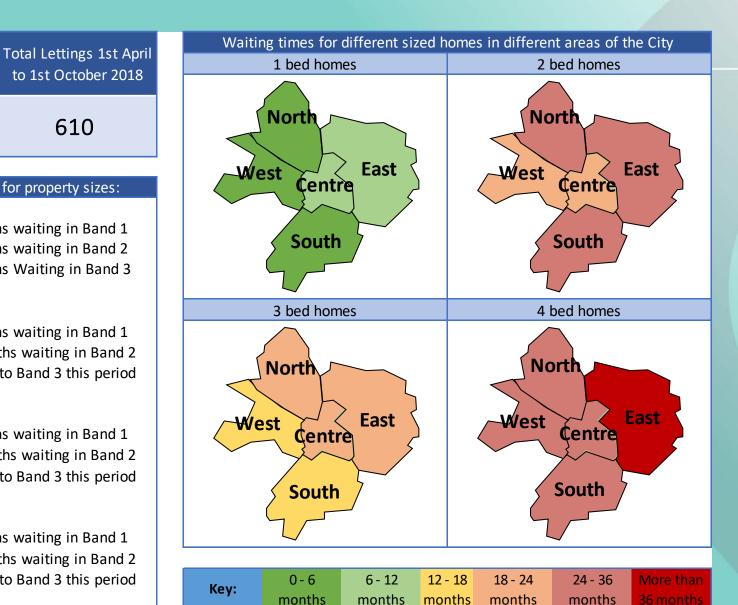
4 months waiting in Band 1 17 months waiting in Band 2 No lets to Band 3 this period



4 months waiting in Band 1 21 months waiting in Band 2 No lets to Band 3 this period



6 months waiting in Band 1 57 months waiting in Band 2 No lets to Band 3 this period

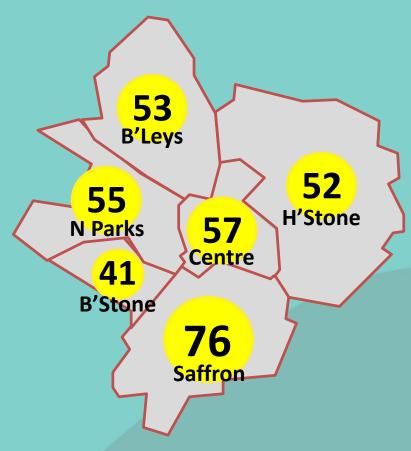


Under-occupation/Overcrowded Project

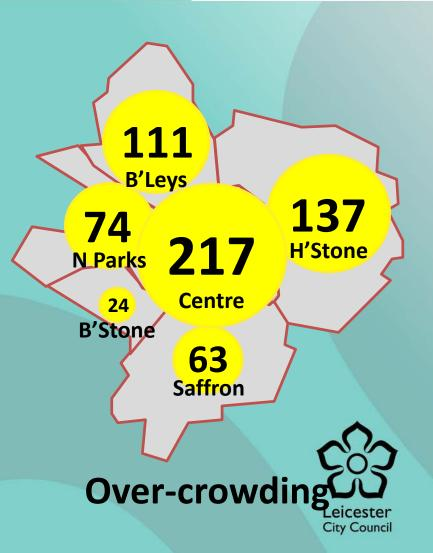
- Continuing targeted work on promoting swaps between those who are underoccupied/overcrowded.
- Mailshots piloted in East and South areas with follow up. (Welfare visits/suggested swaps)
- Targeted support for those who are interested in exchange to provided information (with consent) of others in their area to facilitate swaps.



A broad look across Areas



Under-occupying



Thank You

Any Questions?



